




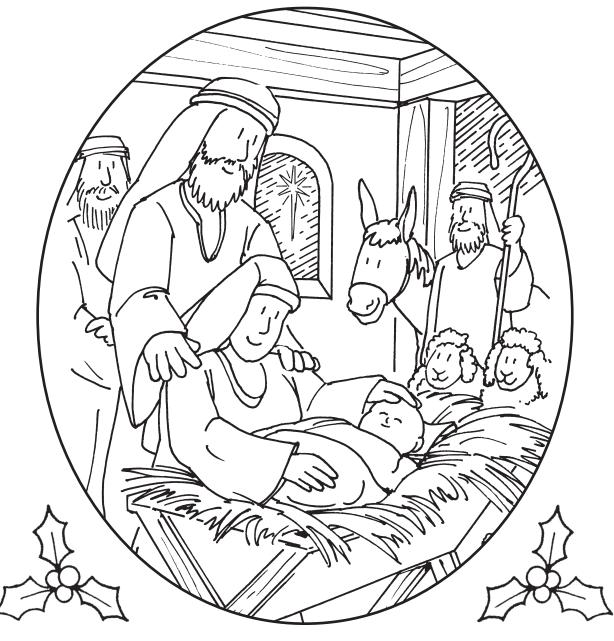
Merry Chrishnasi





The Christmas Story

Activity Pages – Older –



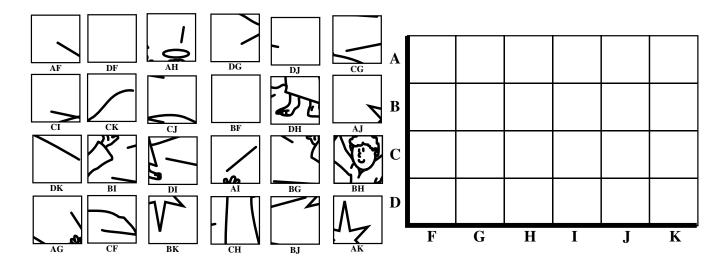
From your friends at *Children's Worship Bulletins* www.ChildrensBulletins.com



Copy the drawing into the correct squares.

M

ary and Joseph had to travel from Nazareth to Bethlehem for the census ordered by Caesar Augustus. It was a long journey, and there were many people there. They found shelter in a stable. There Jesus was born. Mary wrapped the baby in cloths and placed him in a manger. There were shepherds watching their sheep in the hills. Suddenly something appeared to them.



In the Scripture verses, there are words underlined. Find them in the puzzle. They are up and down, across or diagonal. There will be 17 letters that remain uncircled. Write them in order on the lines.

"Do not be <u>afraid</u>. I <u>bring</u> you good <u>news</u> of <u>great joy</u> that <u>will</u> be for <u>all</u> the <u>people</u>. <u>Today</u> in the <u>town</u> of <u>David</u> a <u>Savior</u> has been <u>born</u> to you; he is <u>Christ</u> the <u>Lord</u>."
-Luke 2:10-11

"Glory to God in the highest, and on earth peace to men on whom his favor rests."


-Luke 2:14

Who said these words to the shepher	ds?
-------------------------------------	-----

 	 	 _	 	

Н	A	P	A	L	L	В	L	N	В	G
I	R	E	S	T	S	A	R	O	O	O
G	L	O	R	Y	A	F	G	I	R	O
Н	E	P	L	S	V	R	M	E	N	D
Е	O	L	P	J	I	A	F	G	E	G
S	G	E	E	O	O	I	F	O	W	T
T	O	D	A	Y	R	D	A	W	S	O
D	D	O	C	R	D	A	V	I	D	W
N	G	R	E	A	T	Н	O	L	I	N
C	Н	R	Ţ	S	Т	Н	R	Τ.	G	Н

Name		



Follow the spiral path of letters.
Every other letter will reveal what happened.
Write the letters on

the lines.

4	
1	ing Herod was upset at the thought of the "king of the Jews."
1	He planned to find the child and kill Him. He sent the Magi to
1	find the child and report back to him.

"<u>W</u> ___ __ __ __



2.
$$\cos - agn + - oe + - car + - n + - og =$$

3.
$$\bigcirc - pi + \bigcirc - w + \bigcirc - ove =$$

4.
$$- ie + M - hd + G - g + W - t + G - ar =$$

5.
$$O(1) - \prod + 1 - \text{sta} + 1 - \text{chuc} = 1$$

7.
$$g + ke + g - eanus =$$

Ck to him.


WZIOHY

ON OILX &II

Add and subtract words and letters to fill in the blanks.

The 1)______ led the Magi to the house where Joseph, Mary and Jesus were. They went inside and 2)_____ Him. They presented gifts of 3)_____, 4)_____ and 5)_____. God warned them in a dream not to return to Herod. So they went home another way. An 6)_____ appeared to Joseph in a dream and told him to take Mary and Jesus and escape to 7)

Name





n the 40th day after Jesus was born, Mary and Joseph were required by the Law of Moses to go somewhere and do something.

Find where Mary and Joseph Start went. Answer each math problem. The spaces that have even-numbered answers make a path through the puzzle. Read the words on those spaces in order.

They 2x2=	water 3x3=	key 6+7=	river 12-7=	to 10-2=	present 8÷2=	Jesus 2x3=
went 4+2=	Gift 2+3=	an 12÷6=	offering 8+8=	and 10+4=	traveled 7x7=	to 6-2=
to 6-4=	out 14-7=	make 5x2=	Nazareth 5x1=	boat 4+3=	boy 9÷3=	the 8+2=
the 10÷5=	mountains 9+2=	to 5+5=	fish 10÷2=	at 12-5=	lake 5x7=	Lord · 15-5=
Temple 2+2=		Jerusalem 12-4=	to 1x5=	run 7x3=	a 18-9=	race 3+2=

Two special people recognized Jesus even though He was just a baby. Who were they?

1 2 3 4 5 6 7	8 9 10	11	12	13	14	15	16	17	18	19	20	21	22	23	24	25	26
C P X G I L M Z	Z A K	V	В	W	F	N	T	U	Y	R	Е	S	D	Н	J	Q	O

Use the alphabet code to fill in the missing letters.

I was a $\frac{1}{14} \frac{1}{9} \frac{1}{5} \frac{1}{16} \frac{1}{23} \frac{1}{14} \frac{1}{17} \frac{1}{6} \frac{1}{7} \frac{1}{9} \frac{1}{15}$. I believed in God's $\frac{1}{2} \frac{1}{19} \frac{1}{26} \frac{1}{7} \frac{1}{5} \frac{1}{21} \frac{1}{20} \frac{1}{$

I had seen the $\frac{1}{7} = \frac{1}{20} = \frac{1}{21} = \frac{1}{5} = \frac{1}{9} = \frac{1}{23}$. I was moved by the $\frac{1}{23} = \frac{1}{26} = \frac{1}{6} = \frac{1}{18}$

I was an elderly $\frac{1}{2}$ $\frac{19}{19}$ $\frac{26}{26}$ $\frac{2}{2}$ $\frac{23}{20}$ $\frac{20}{16}$ $\frac{16}{20}$ $\frac{20}{21}$ $\frac{21}{21}$ who never left the

 $\frac{1}{16} \frac{1}{20} \frac{1}{7} \frac{1}{2} \frac{1}{6} \frac{1}{20}$. I $\frac{1}{13} \frac{1}{26} \frac{1}{19} \frac{1}{21} \frac{1}{23} \frac{1}{5} \frac{1}{2} \frac{1}{20} \frac{1}{22}$ night and day. I

 $\frac{10}{10} = \frac{1}{15} = \frac{1}{20} = \frac{1}{13}$ who this special $\frac{1}{1} = \frac{1}{23} = \frac{1}{5} = \frac{1}{6} = \frac{1}{22}$ was and $\frac{1}{2} = \frac{1}{19} = \frac{1}{9} = \frac{1}{5} = \frac{1}{21} = \frac{1}{20} = \frac{1}{22}$

God. I spoke about $\frac{1}{23} = \frac{1}{5}$ to all $\frac{1}{13} = \frac{1}{23} = \frac{1}{26}$ waited for the

7 20 21 21 5 9 23! I am 9 15 15 9


Name _____

Then what did the shepherds do?

Underline all the words containing an "e". Then find those words in the word search below.


When they had seen Him, they spread the word concerning what had been told them about this child, and all who heard it were amazed at what the shepherds said to them.







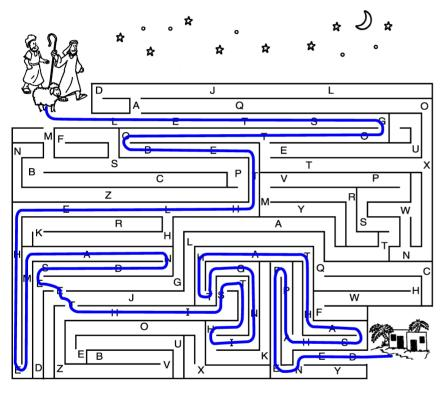
I hope you enjoy these Nativity activity pages.



An angel of the Lord appeared to some shepherds who were keeping watch over their flocks by night.

What did the shepherds say to one another when the angel left them?

Help the shepherds find their way.
Write down the letters along the correct path.



"Let's go to Bethlehem and see this thing that has happened.

What happened next?

Use the code below to find out.									
A = M	G = T	L = X	Q = G	V = I					
B = W	H = C	M = V	R = E	W=R					
C = F	I = U	N = H	S = Y	X = N					
D = J	J = Q	O = D	T = B	Y = S					
E = Z	K = A	P = L	U = P	Z = O					
F = K									



Then what did the shepherds do?

Underline all the words containing an "e". Then find those words in the word search below.

When they had seen Him, they spread the word concerning what had been told them about this child, and all who heard it were amazed at what the shepherds said to them.



CLTIBSVGIDRBMPDCSLSB	FOPDMAOWEKGESOHBYMCF	EINTCNEEWBMAHENEMEEN	AMFCLHMRPAHCWEFKFBHA	DJEHEIDEYLKTEJAISRHT	MIYJERMLMFJBEKMPHSCF	EWBKFTNEIELPIFREFKBO	HPTAHLFIRCHAVELJDRCI	TESEREAJNGNTAASDEIJE	HNYNIDCKGGMDTELMZASH	GATCGJSDREHPEHSBAHST	BKOELEHIBERICOIEMOAG	CMHEARDOHNFNEESJANWB



We Celebrate the Birth of Our Savior


I hope you enjoy these Nativity activity pages.



An angel of the Lord appeared to some shepherds who were keeping watch over their flocks by night.


What did the shepherds say to one another when the angel left them?

Help the shepherds find their way. Write down the letters along the correct path.




What happened next?

	Use the	code below to	find out.	
A = M	G = T	L = X	Q = G	V = I
B = W	H = C	M = V	R = E	W=R
C = F	I = U	N = H	S = Y	X = N
D = J	J = Q	O = D	T = B	Y = S
E = Z	K = A	P = L	U = P	Z = O
F = K				



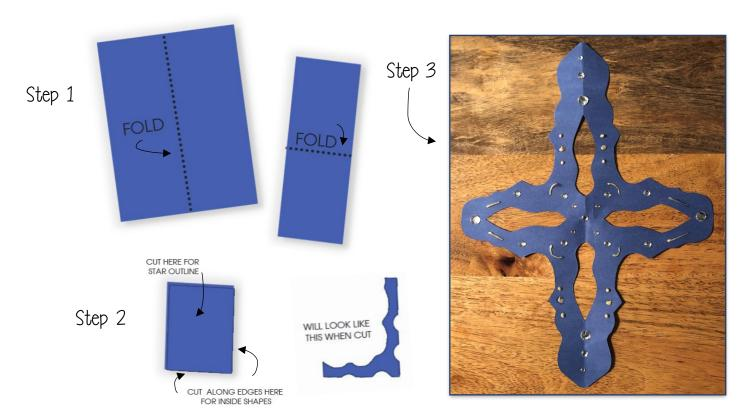






Snowflake Star

Matthew 2:1-23



Supplies you will need:

- ☐ Craft Jewels & Glitter
- ☐ Construction paper any color!
- □ Scissors

☐ Glue


- Hole Punch
- ☐ Yarn or String

Instructions:

- 1. Fold the paper in half the long way. Then fold again.
- 2. Cut out your "snowflake" star. Remember, do not cut all of the folds or it will not stay together.
- 3. Decorate your star!
- 4. Once dry, punch a hole in the top and tie a piece of string through the top to hang.

Star Sewing Card

Matthew 2:1-23



Supplies you will need:

- ☐ Yellow construction paper
- ☐ 3 yards of yellow yarn
- ☐ Blue cardstock or construction paper
- □ Tape

Glue


- Hole punch
- Scissors
- Optional: Glitter or puffy paint

Instructions:

- 1. Cut a star shape out of yellow construction paper.
- 2. Cut a piece of 8.5" x 11" blue cardstock in half and punch holes as shown above.
- 3. Put yarn through the hole at the top and tape the end of the yarn to the back. Continue to sew the card, looping yarn back through the top hole each time.
- 4. Glue the paper star on top of the yarn. Optional: Add glitter to the star and blue paper.


Star Template


Print or trace this star onto yellow paper for Step 1.





Wreath Photo Craft





Supplies you'll need:

- ☐ 6-inch paper plate (1 per child)
- ☐ Green paint
- ☐ Red paint
- ☐ Q-tips or paint brush

- Scissors
- ☐ Hot glue gun, craft glue or tape
- □ Photo
- Ribbon (optional)

Instructions:

- 1. Fold the paper plate in half and cut a circle in the center.
- 2. Use the Q-tips or a paint brush to apply green paint to paper plate around the entire plate. Add red paint for berries.
- 3. Attach photo to back of plate so that the photo shows through the center hole cut.
- 4. Optional: Attach a bow to the front and/or string to the back to hang.

The Christmas Story ACTIVITY PAGES YOUNGER.




From your friends at *Children's Worship Bulletins* www.ChildrensBulletins.com



M

ary and Joseph had to go to Bethlehem. There, Jesus was born in a stable.



Name _____



The Shepherds and the Angel

What did the angel of the Lord say to the shepherds? (Luke 2:11)

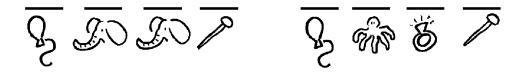
Write the first letter of each picture on the lines.

66











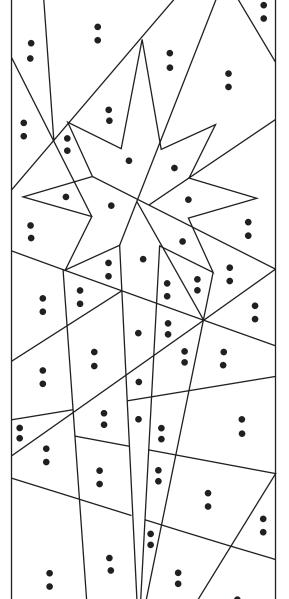
he Magi followed a special star. It led them to where Jesus was.


Shade in the shapes with . .



(Circle) 7 differences in the bottom picture.


Jesus was in danger from King Herod so they escaped to Egypt. When it was safe, Joseph, Mary and Jesus came to live in Nazareth.







Name ____





Name ____

imeon was in the temple. He believed God about the coming of Jesus. He was happy.

Connect the dots. 7 • 6


New Testament Lesson #6

The shepherds told everyone what they had seen, then went home, praising God.

Circle


7 differences in the 2nd picture.





We Celebrate the Birth of Our Savior


I hope you enjoy these Nativity activity pages.



In the fields near Bethlehem, shepherds were caring for their sheep. An angel came and told them a Savior had been born.

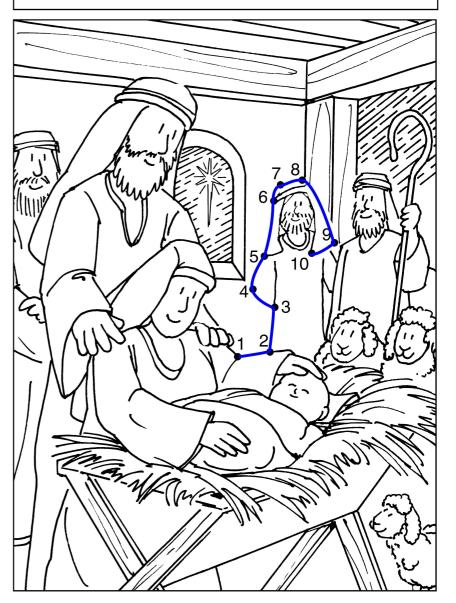
Immediately, the shepherds left to go see Jesus.

Help the shepherds get to baby Jesus.



In a stable, they found Mary and Joseph, and the baby Jesus lying in a manger.


Connect the dots. 1 2 3 4 5 6 7 8 9 10



The shepherds told everyone what they had seen, then went home, praising God.

Circle

7 differences in the 2nd picture.






Merry Christmasi Ages 3-6 Luke 2:15-21

We Celebrate the Birth of Our Savior


I hope you enjoy these Nativity activity pages.



In the fields near Bethlehem, shepherds were caring for their sheep. An angel came and told them a Savior had been born.

Immediately, the shepherds left to go see Jesus.

Help the shepherds get to baby Jesus.



In a stable, they found Mary and Joseph, and the baby Jesus lying in a manger.

Connect the dots. 1 2 3 4 5 6 7 8 9 10

